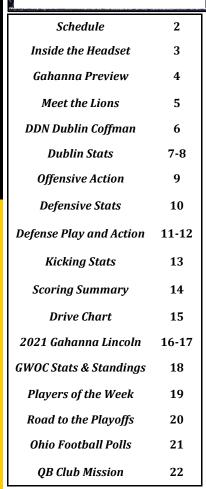


Rumblin!, Stumblin!



Aug 2022 Volume 20 Inside Issue 3





If Chris Berman, legendary ESPN announcer, was broadcasting last Friday night from Centerville Stadium, he would have used his popular line, "Rumblin, Bumblin, Stumblin," to describe Cameron Gay's 84 yard pick-six. Usually saved for when a larger player, normally a lineman, runs with the ball, Berman uses this phrase to showcase that not all football players are as graceful and fast as you'd think.

The first thought that ran through Cam's mind was, "Just drop, but then I saw Reggie (Powers), point to the goal," Cam recalls. "Then the M.O.C. came out in me to Just Go, so I did. I heard the A.J. Hawk's in my ear saying, Just Go!" In that instant the Centerville football tradition was top of mind. According to Cam, "The ancestors were shouting in my head, Just Go, Just Go, so I went. You know, the tradition." The celebration in the end zone with Cam and his teammates (above) was awesome! Cameron Gay's touchdown put the Elks up 20 –0 and helped to secure a 48-14 victory as Centerville's record improved to 2-0.

The Centerville Black Shirts played another great game on defense holding the Rocks to a total of 131 yards, 117 passing yards and only <u>20</u> yards rushing. Hats off to a tremendous effort by the players, the scout team, and the coaches! Matt Karpinsky led with 7 tackles.

The offensive numbers skyrocketed from week 1 to week 2. Leading the way was running back Emable Wakilongo with 173 yards, and three touchdowns. Quarterback Drake Wells threw for 160 yards, completing 17 of 23 tosses, and one touchdown pass to Sean Cole. Nic Bruder continued his impressive work on special teams. His 42 yard punt return in the 4th quarter was spectacular!

This Friday night, the Elks welcome the Lions from Gahanna Lincoln High School. This will be a rematch from last season's close match up in Columbus. In a back and forth battle, the Elks lost a tough one, 24-26 as the clock expired.

Statistically speaking the game was as close as the final score. First downs, passing yards, rushing attempts, redzone conversions and time of possession were within single digits of each other. The Elks offense put up 266 total yards on 216 passing yards, however only 50 yards on the ground.

The Lions quarterback, Maxwell Cummings, is a returning Senior and is one the best players in the state. He poses a tremendous challenge for the Black Shirts Friday night.

We need a huge turn-out to help the Elks get to 3-0! GO ELKS beat the LIONS!!

Elk's Football Schedule

TEAM	OPPONENT	DATE	TIME	LOCATION
Varsity	Gahanna Lincoln	Friday 09-02	7:00 PM	Centerville Stadium
Junior Varsity	Gahanna Lincoln	Saturday 09-03	9:00 AM	Strait Sr. Field
Freshmen	Gahanna Lincoln	Saturday 09-03	11:00 PM	Strait Sr. Field
7th Grade	Springfield	Wednesday 08-31	5:30 PM	Centerville Stadium
8th Grade	Springfield	Wednesday 08-31	6:30 PM	Centerville Stadium



Week 2 Results

TEAM	OPPONENT	DATE	ELKS	OPPONENT
Varsity	Dublin Coffman	08/26/22	48	14
Junior Varsity	Dublin Coffman	08/27/22	36	29
Freshmen	Dublin Coffman	08/27/22	28	8

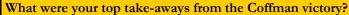


Inside the Headset

rematch?





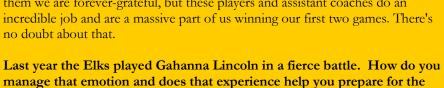


We took a step forward from week 1 to week 2. We improved on defense, offense, and special teams. We still have many things that we need to work on, but it was good to see our players and coaches attack the week and improve and that showed on Friday.

What was going through your mind as Cameron Gay was running his pick-6 toward the endzone?

I couldn't be happier for that young man to make that play. He comes to work every day and has battled through adversity for his team. It was a huge play in the game and stuffed a scoring-opportunity for Dublin. Even more impressive was that it was a total-team effort. Guys were getting off the ball hard and putting pressure on the quarterback. The coverage kept the quarterback from finding an open receiver. And there were teammates ushering the ball into the endzone so that Dublin couldn't make a tackle. That play was not a fluke, but rather a result of how those guys practice and play together. We need to keep getting better at playing as a team, but it was great for them to see that type of play happen when everyone does their job.

What's been a strength you've been able to rely on in your last two games? That's an easy question to answer. The players and the assistant coaches. They show up to work every day. You ask more of them and they respond. You ask them to handle adversity and they respond. You ask them to uphold the tradition and they respond. The players and the assistant coaches deserve the credit for our successes. We have many support groups from parents to administration, and for them we are forever-grateful, but these players and assistant coaches do an incredible job and are a massive part of us winning our first two games. There's



We love that we have a very diverse pre-conference schedule. We schedule great teams that have great coaches and players. This is done intentionally. It's like playing a playoff game at the beginning of your season. Our players know what happened last year. They don't need to be reminded. We are 100% focused on getting better each day. We must continue to improve. We don't control the past and we don't control the other team. We control our Humility, Effort, Attitude, Team, and Tradition so that will continue to be where we keep our focus.

Who are the Lions top players and what do the Elks need to do to stop them?

Gahanna-Lincoln has a very nice team. There is a tremendous amount of talent on the field for them. We have a great respect for the type of football they play. They play fast, strong, violent, and together. Their offense is capable of scoring points and their defense is capable of getting a lot of stops. On defense, they have a couple key players, #5 and #40 that join the others in flying around making a lot of plays. They play as a team and for us to stop them and beat them we are going to have to play as a team as well. It will be a hard-fought, physical football game. We are incredibly grateful for this opportunity.





Gahanna Preview

Lincoln

Centerville

Golden Lions

Elks



2-0

2-0



#73 Gahanna Lincoln (2-0) 149.2

Updated 02-Sep-2022 9:17AM Week 2 complete

Rankings

#31 of 72 in <u>Division I</u> #6 of 18 in <u>Region 3</u>

Schedule and results

Aug 19 (W1) W 9-7 H #52 $\underline{\text{Mason}}$ (1-1 D1 R4), pick: W by 1 (52%)

Aug 26 (W2) W 20-13 H #192 Groveport Madison (0-2 D1 R3), pick: W by 26 (93%)

Sep 02 (W3) A #29 Centerville (2-0 D1 R2), pick: L by 19 (15%)

Sep 09 (W4) A #187 Reynoldsburg (0-2 D1 R3), pick: W by 18 (84%)
Sep 16 (W5) H #13 Pickerington Central (1-1 D1 R3), pick: L by 24 (9%)
Sep 23 (W6) A #367 Westland (2-0 D1 R3), pick: W by 33 (98%)
Sep 30 (W7) H #10 New Albany (2-0 D1 R3), pick: L by 25 (8%)
Oct 07 (W8) A #144 Westerville Central (1-1 D1 R3), pick: W by 13 (76%)

Oct 14 (W9) H #206 <u>Grove City (1-1 D1 R3)</u>, pick: W by 23 (90%) Oct 21 (W10) A #34 <u>Pickerington North (2-0 D1 R3)</u>, pick: L by 17 (17%)

Strength of schedule

(based on all regular-season games) #36 of 72 in Division 1

Regular season projections

Final L2 divisor 100
Projected record 6-4
18.00 Harbin points (divisor 100)
Projected #7 seed in R3 playoffs

FRIDAY SEPTEMBER 2ND SOMETHING PROVE 7 PM KICKOFF www.goelksathletics.com

#29 Centerville (2-0) 165.7

Updated 02-Sep-2022 9:17AM Week 2 complete

Rankings

#16 of 72 in <u>Division I</u> #3 of 18 in <u>Region 2</u>

Schedule and results

Aug 19 (W1) W 9-6 A #63 <u>Lakota East (0-2 D1 R4)</u>, pick: W by 1 (52%) Aug 26 (W2) W 48-14 H #124 <u>Dublin Coffman (1-1 D1 R2)</u>, pick: W by 7 (66%) Sep 02 (W3) H #73 <u>Gahanna Lincoln (2-0 D1 R3)</u>, pick: W by 19 (85%)

Sep 09 (W4) A #140 <u>Miamisburg (1-1 D1 R2)</u>, pick: W by 25 (92%)

Sep 16 (W5) H #79 Northmont (2-0 D1 R2), pick: W by 20 (87%)

Sep 23 (W6) A #83 Springboro (2-0 D1 R4), pick: W by 17 (83%)

Sep 30 (W7) A #404 Beavercreek (1-1 D1 R2), pick: W by 43 (99%)

Oct 07 (W8) H #9 Springfield (1-0 D1 R2), pick: L by 12 (26%)

Oct 14 (W9) A#42 Kettering Fairmont (2-0 D1 R2), pick: W by 6 (64%) Oct 21 (W10) H#23 Wayne (1-1 D1 R2), pick: W by 1 (52%)

Strength of schedule

(based on all regular-season games) #21 of 72 in Division 1

Regular season projections

Final L2 divisor 99 Projected record 8-2 27.42 Harbin points (divisor 99) Projected #3 seed in R2 playoffs



Gahanna Lincoln Lions






2022 Gahanna Lincoln Football (2-0) Coach: Bruce Ward Mason (1-1) [I:4] W

8/19	Н	Mason (1-1)	[1:4]	W	9-7	
8/26	Н	Groveport Madison (0-2)	[1:3]	W	20-13	
9/2	Α	Centerville (2-0)	[1:2]			
9/9	Α	Reynoldsburg (0-2)	[1:3]			
9/16	Н	Pickerington Central (1-1)	[1:3]			
9/23	Α	Westland (2-0)	[1:3]			
9/30	Н	New Albany (2-0)	[1:3]			
10/7	Α	Westerville Central (1-1)	[1:3]			
10/14	Н	Grove City (1-1)	[1:3]			
10/21	Α	Pickerington North (2-0)	[1:3]			











Dayton Daily News

HIGH SCHOOL FOOTBALLL

Defense, big first half carry Centerville

By Jeff Gilbert

Contributing Writer

CENTERVILLE — Brent Ullery sat in the Centerville coaches' room eating victory pizza with his staff.

"Don't you want to talk to my DC?" he said.

That would be defensive coordinator John Puckett, former head coach at Vandalia Butler. Ullery asked the question because Puckett's crew is off to a dominant start this season. The defense held Dublin Coffman to 182 yards and returned an interception for a touchdown Friday to lead the unbeaten Elks to a 48-14 victory.

"Our defense is awesome,"
Ullery said. "They play the
way they play because they
practice the way they practice. They practice with
intentionality and speed
and violence. And then a
game is just another day for
them because they practice
so well."



Centerville running back Emable Wakilongo shoots past Dublin Coffman's Zach Beckman in the first half of Friday night's game. JEFF GILBERT / CONTRIBUTED

Linebackers Joseph Jean-Louis and Matt Karpinsky and lineman Cameron Gay led the charge up front against Coffman (1-1) to combine for half of the team's 10 tackles for loss. And defensive backs Emmanuel Deng, Reggie Powers and Nic Bruder led the effort in the secondary. Last week the defense held Lakota East to 151 yards in a 9-6 victory.

"We don't ever stop," Jean-Louis said. "We don't

take plays off. That doesn't happen for us. Every rep you come with your best."

The most exciting play came in the second quarter when Coffman quarterback Quinn Hart had a pass slip out of his hand into the hands of a surprised Gay, who ran 80 yards for a touchdown on the play all defensive linemen dream about but seldom make.

"We play strong together, and I just happened to be there," said Gay, a 250pound senior. "I almost fell down but my teammate (Powers) was there holding me up. I've never run that fast."

Centerville's offense came to play, too, against a defense that features Will Smith Jr., an Ohio State commitment and the son of former Buckeye great Will Smith. A week after stumbling around a bit the Elks built a 27-0 half-time lead.

After Coffman cut the lead to 27-14 in the third quarter, the Elks broke it open again in the fourth on touchdown runs of 58 and 30 yards by senior Emable Wakilongo. He finished with 173 yards on 23 carries and three touchdowners.

Junior quarterback Drake Wells, starting his second game, completed 17 of 23 passes for 160 yards and a 21-yard touchdown to Sean Cole to close the first half.

"What we're trying to do right now is figure out our identity," Ullery said. "What kind of passer he is, what kind of runner he is. But he does a great job, he's super coachable, has a great attitude, gives great effort. He did a good job making that jumn from week one."

jump from week one."
Special teams got into the big-play act, too. Bruder, who caught three passes, put the Elks in good field position with a combined 157 yards in kickoff and punt returns. And he capped the night with a 42-yard punt return for a touchdown.

The Elks are 2-0 and host Gahanna Lincoln (2-0) this week. One more chance to get the defense ready for GWOC play and sharpen the offensive identity.

WEEK 2 HIGHLIGHTS

Beavercreek tops Franklin, snaps 12-game losing streak

By Travis Erickson

Staff Writer

Beavercreek snapped a 12-game losing streak with a 20-13 victory on the road against Franklin on Friday night

It marked the first win since Oct. 30, 2020 for the Beavers.

C.J. Crawford had a rushing touchdown and Shaun Morse drilled a 42-yard field goal in the second half to put away the victory. Brock Childers threw two touchdowns for Franklin.

Fairmont 38. Trotwood 14: Drew Baker racked up 172 yards on 30 carries with four touchdowns to lead Fairmont. Dylan Kreiger added a rushing touchdown and Will Holt drilled a 29-yard field goal. Trotwood was paced by Timothy Carpenter who tossed a touchdown to Quinten Johnson and ran for another.

Northmont 56, Richmond 0: Javien Brownlee got Northmont started quickly with a 40-yard touchdown run, Noah McClure rumbled for two more TDs and Deuce Cortner hit D.J. Lamb on a pair of scoring throws to help the Bolts travel home from Indiana with a win.

Springboro 27. Withrow 2f: Evan Ruzzo tossed a pair of touchdowns and ran for a third, throwing for 128 yards and scrambling for 2I7 on the ground to pace Springboro. Willizhuan Yates added 13 carries for 101 yards with a TD run and TD catch. Springboro iumped ahead 27-0 in

the first half and held off a Withrow rally to get the win.

Wayne 53, Reynoldsburg 7: Zachariah Williams and Isaiah Thompson each eclipsed the century mark on the ground, with Williams scoring three touchdowns and Thompson running for two. Tyrell Lewis added two touchdown passes and finished with 298 yards.

Tippecanoe 34. Sidney 20: Xavier Jones scampered for 105 yards with two touchdowns to lead a Tippecanoe second-half rally. Liam Poronsky connected with Evan Liette on a TD pass and ran in another score for Tipp. Tucker Herron passed for a pair of touchdowns for Sidney.

Stebbins 42, Greenville 21: Adrian Norton passed for three touchdowns, each to Rayvonn Harris-Belle, and ran in two more to pace Stebbins. Damir Dewberry added 178 rushing yards with a TD run. Brock Short scored all three touchdowns for Green-

Butler 35, Fairborn
21: Luke Seibert doled out
touchdown passes to Austin
Flohre and Tayven Crump
and added a rushing score
to lead Butler. J.T. Smith had
a passing and a rushing TD
for Fairborn.

Piqua 58, West Carrollton 0: Brady Ouhl threw four touchdown passes, three to Ryan Brown, and Andrew Miller ran for 124 yards to lead Piqua.

Brookville 46, Anna 14: Tim Davis rumbled for 198 yards with three touchdowns and Kory Davis hauled in a pair of touchdowns from Keegan Mehr and had an interception return for a score to lead Brookville.

Northridge 33, Oakwood 14: Ta'Ron Hill and Jeremy Henry recorded two touchdown runs apiece and Jayden Kelly added one rushing TD. Max Parker accounted for both scores for Oakwood.

Milton-Union 24, Valley View 14: Michael Elam ran for two touchdowns and caught another off a Nate Morter throw for Milton-Union. Caden Henson threw two touchdowns for Valley View.

Greeneview 38, Waynesville 35: Cole DeHaven scrambled into the end zone from one yard out with 22 seconds to play to put Greeneview ahead. DeHaven finished 6-of-12 through the air for 111 yards with a touchdown to go with 123 yards scrambling and two TDs.

St. Marys 21, Defiance 6: St. Marys opened Western Buckeye League play with a win thanks in part to a two-touchdown night from Aiden Hinkle.

Versailles 26, Fort Loramie 21: Michael Osborne tallied three touchdowns and the Versailles defense came up big with a fourthand-goal stop in the final minutes to earn a 15th consecutive victory.

Fort Recovery 26, Urbana 21: Troy Homan led Fort Recovery with 130 yards rushing.

Dublin Coffman Game Statistics





Centerville vs. Dublin Coffman 8/26/2022 Centerville,OH

TEAM	DUCO	CEN
	(VISITOR)	(HOME)
First Downs	11	19
Rushing	2	8
Passing	6	9
Penalty	3	2
Rushing Attempts	22	33
Yards Gained Rushing	59	217
Yards Lost Rushing	39	10
Net Yards Rushing	20	207
Net Yards Passing	117	160
Passes Attempted	31	24
Passes Completed	15	17
Had Intercepted	1	0
Total Offensive Plays	53	57
Total Net Yards	137	367
Average Gain Per Play	2.6	6.4
Fumbles: Number / Lost	0 / 0	2/1
Penalties: Number / Yards	6 / 33	7 / 56
Number of Punts / Yards	8 / 274	3 / 110
Average Per Punt	34.3	36.7
Punt Returns: Number / Yards	2 / 27	3 / 79
Number of Kickoffs / Yards	3 / 160	8 / 435
Average Per Kick	53.3	54.4
Touchbacks	0	5
Kickoff Returns: Number / Yards	3 / 38	3 / 78
Interception Returns: Number / Yards	0 / 0	1 / 84
Fumble Returns: Number / Yards	0 / 0	0/0
Miscellaneous Yards	0	0
Possession Time	21:49	26:11
Third Down Conversions	2 of 12	4 of 8
Fourth Down Conversions	0 of 1	0 of 2
Redzone Conversions:	2 of 3	2 of 2
Redzone Touchdowns:	2	2
Redzone Field Goals Made:	0	0
Sacks By: Number / Yards	2/7	3 / 27

Offensive Statistics

Dublin Coffman VISITOR

Centerville HOME

No	Rushing	Att 0	ain l	.ost	Net	TD L	.ong
12	Quinn Hart	17	56	38	18	1	25
27	Sammy Maloney	2	2	0	2	0	2
8	Carson Cox	2	1	1	0	1	1
0	TEAM	1	0	0	0	0	0
Tota	al	22	59	39	20	2	25

Rushing	Att	GainL	.ostI	Net1	ΓDL	ong
Emable Wakilongo	23	176	3:	173	3	58
Drake Wells	7	30	7	23	1	12
Reggie Powers	2	6	0	6	0	4
Jamar Montgomery	1	5	0	5	0	5
al	33	217	102	207	4	58
	Emable Wakilongo Drake Wells Reggie Powers Jamar Montgomery	Emable Wakilongo 23 Drake Wells 7 Reggie Powers 2 Jamar Montgomery 1	Emable Wakilongo 23 176 Drake Wells 7 30 Reggie Powers 2 6 Jamar Montgomery 1 5	Emable Wakilongo 23 176 3: Drake Wells 7 30 7 Reggie Powers 2 6 0 Jamar Montgomery 1 5 0	Emable Wakilongo 23 176 3173 Drake Wells 7 30 7 23 Reggie Powers 2 6 0 6 Jamar Montgomery 1 5 0 5	Emable Wakilongo 23 176 3173 3 Drake Wells 7 30 7 23 1 Reggie Powers 2 6 0 6 0 Jamar Montgomery 1 5 0 5 0

No	Passing	Att C	Cmp I	nt Y	'ds	ΓDL	ong Sa	acks
12	Quinn Hart						29	3
2	Jack Shaffer	3	1	0	1	0	1	0
Tota	al	31	15	1 1	17	0	29	3

No	Passing	Atto	mpI	ntY	dsT	TDL	ongSa	icks
12	Drake Wells	23	17	016	60	1	32	2
28	Jackson Courville	1	0	0	0	0	0	0
Tota	al	24	17	016	50	1	32	2

Pass Receiving	No	Yds	TD	Long
Amari Valerio-Hudson	5	63	0	29
Carson Cox	4	25	0	9
Braden Dougherty	3	4	0	6
Daven White	2	20	0	19
Colin McClain	1	5	0	5
nI	15	117	0	29
	Amari Valerio-Hudson Carson Cox Braden Dougherty Daven White Colin McClain	Amari Valerio-Hudson 5 Carson Cox 4 Braden Dougherty 3 Daven White 2 Colin McClain 1	Amari Valerio-Hudson 5 63 Carson Cox 4 25 Braden Dougherty 3 4 Daven White 2 20 Colin McClain 1 5	Amari Valerio-Hudson 5 63 0 Carson Cox 4 25 0 Braden Dougherty 3 4 0 Daven White 2 20 0 Colin McClain 1 5 0

No	Pass Receiving	No	Yds	TD	Long
88	Bryce Cowgill	4	33	0	11
2	Nic Bruder	3	44	0	32
14	Sean Cole	3	38	1	21
3	Reggie Powers	2	17	0	9
24	Jamar Montgomery	2	13	0	7
1	Emmanuel Deng	1	7	0	7
4	Emable Wakilongo	1	5	0	5
5	Matthew Karpinsky	1	3	0	3
Tota	ı	17	160	1	32

All-Purpose	Runi	Rcv	KR	PR!	IR T	Γotal
Amari Valerio-Hudson	0	63	19	0	0	82
Nigel Allard	0	0	0	27	0	27
Carson Cox	0	25	0	0	0	25
Daven White	0	20	0	0	0	20
Eli Losey	0	0	19	0	0	19
Quinn Hart	18	0	0	0	0	18
Colin McClain	0	5	0	0	0	5
Braden Dougherty	0	4	0	0	0	4
Sammy Maloney	2	0	0	0	0	2
al	20	117	38	27	0	202
	Amari Valerio-Hudson Nigel Allard Carson Cox Daven White Eli Losey Quinn Hart Colin McClain Braden Dougherty Sammy Maloney	Amari Valerio-Hudson 0 Nigel Allard 0 Carson Cox 0 Daven White 0 Eli Losey 0 Quinn Hart 18 Colin McClain 0 Braden Dougherty 0 Sammy Maloney 2	Amari Valerio-Hudson 0 63 Nigel Allard 0 0 Carson Cox 0 25 Daven White 0 20 Eli Losey 0 0 Quinn Hart 18 0 Colin McClain 0 5 Braden Dougherty 0 4 Sammy Maloney 2 0	Amari Valerio-Hudson 0 63 19 Nigel Allard 0 0 0 Carson Cox 0 25 0 Daven White 0 20 0 Eli Losey 0 0 19 Quinn Hart 18 0 0 Colin McClain 0 5 0 Braden Dougherty 0 4 0 Sammy Maloney 2 0 0	Amari Valerio-Hudson 0 63 19 0 Nigel Allard 0 0 0 27 Carson Cox 0 25 0 0 Daven White 0 20 0 0 Eli Losey 0 0 19 0 Quinn Hart 18 0 0 0 Colin McClain 0 5 0 0 Braden Dougherty 0 4 0 0 Sammy Maloney 2 0 0 0	Amari Valerio-Hudson

No	All-Purpose	Run	Rcv	KR	PR	IR	Total
2	Nic Bruder	0	44	78	79	0	201
4	Emable Wakilongo	173	5	0	0	0	178
50	Cameron Gay	0	0	0	0	84	84
14	Sean Cole	0	38	0	0	0	38
88	Bryce Cowgill	0	33	0	0	0	33
3	Reggie Powers	6	17	0	0	0	23
12	Drake Wells	23	0	0	0	0	23
24	Jamar Montgomery	5	13	0	0	0	18
1	Emmanuel Deng	0	7	0	0	0	7
5	Matthew Karpinsky	0	3	0	0	0	3
Tota	al	207	160	78	79	84	608



Offensive Action







Defensive Statistics

No	Centerville Player Name	Solo	Ast	Total	Sacks/Yds	TFL/Yds	FR/Yds	Int/Yds	BrUp	Other
5	Karpinsky,Matthew	4	3	7	-	1.5/8.0	-	(-)		
6	Coppock,Ross	2	4	6	-	-	-	-	-	
25	Mullinger, Jacob	3	1	4	-	_	_	-	27	
50	Gay,Cameron	2	2	4	8 - 1	2.5/4.0	_	1/84	_	
8	Jean-Louis, Joseph	1	3	4	1.0/8.0	1.5/9.0	-	-	1	
10	Alejandrino, Seth	2	1	3	_	-	-	_	1	
2	Bruder,Nic	1	2	3	821	-	_	-	_	
11	Johnson, Peyton	2	0	2	1.0/10.0	1.0/10.0	-	_	2	
1	Deng,Emmanuel	1	1	2	5-10-10-10-10-10-10-10-10-10-10-10-10-10-	1.0/3.0		_	20	
84	Keely, Mason	1	1	2	-	1.0/1.0	-	-	_	
44	Smith,Loukas	1	1	2	_	0.5/1.0	-	-	4	
33	King,Landon	1	0	1	-	-	-	-	_	
30	Seeley,Ben	1	0	1	1.0/9.0	1.0/9.0	-	-	_	
15	Simmons, Rylynd	1	0	1	-	-	-	-	-	
36	Taylor, Jacob	1	0	1	-	-	-	-	-	
20	Thompson,Evan	1	0	1	-	-	-	-	-	
21	Vaughn, Jacaurre	1	0	1	-	-	-	-	-	
3	Powers,Reggie	0	1	1	(-)	0.7	-	()	-	
Tota	8	26	20	46	3.0/27.0	10.0/45.0	0/0	1/84	2	

Legend:Solo-Ast-Total- Sacks-TFL- FR-Int-BrUp- Other-UnassistedAssistedTotal QuarterbackTacklesFumble Pass Passes FF=Forced fumble RecoveriesInterceptionsBrokenBP=Blocked punt Tackles Tackles TacklesSacks For Returned BF=Blocked field goal Loss





Cameron Gay Play of the Game













Defensive Action







Kicking Statistics

No	Punting	No Yds Avg	гві	20 L	ong
88	Azariah Thompson	8 274 34.3	0	1	40
Tota	al	8 274 34.3	0	1	40

		Punt			Kickoff Int.Pa						
No	Returns*	No	/ds	LPI	No	Υd	LP	NoY	dsl	LP	
40	Nigel Allard	2	27	28	0	0	0	0	0	0	
10	Amari Valerio-Hudson	0	0	0	1	19	19	0	0	0	
13	Eli Losey	0	0	0	2	19	14	0	0	0	
Tot	al	2	27	28	3	38	19	0	0	0	

^{*}Fumble Returns Listed on Defensive Statistics Chart.

No Field Goals

No	Kickoffs	No	Yds	Avg	тв	FC	ОВ
18	Matthew Schramm	2	111	55.5	0	0	0
96	Wyatt Yesnick	1	49	49.0	0	0	0

Distance

Result

No	Punting	No Yds Avg	TB I	20	Long
28	Jackson Courville	3 110 36.7	0	2	44
Tota	al	3 110 36.7	0	2	44

		Punt		Kickoff			Int.Pass			
No	Returns*	No	Yds	LP	No	Yd	LP	No	Yds	LP
2	Nic Bruder	3	79	42	3	78	32	0	0	0
50	Cameron Gay	0	0	0	0	0	0	1	87	87
То	tal	3	79	42	3	78	32	1	87	87

No	Field Goals		Dista	nce	- 3	Res	sult
No	Kickoffs	No	Yds	Avg	тв	FC	ОВ
28	Jackson Courville	8	435	54.4	5	0	0
Tot	al	8	435	54.4	5	0	0







Scoring Summary

DUCO vs. CEN

Overall Record Now: 1-1 Stadium: Centerville Date: 8/26/2022 Site: Centerville, OH


Overall Record Now: 2-0 Attendance: 5780

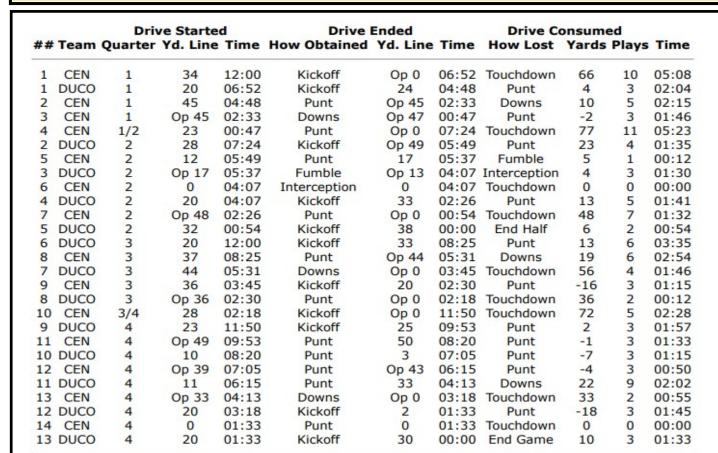
SCORE BY QUARTERS
(V) Dublin Coffman
(H) Centerville

1 2 3 4 OT TOTAL 0 0 14 7 20 0 21 0 48

Team Qtr. Time	Scoring Play	Conversion	Plays/Yds	Score
CEN 1 06:52	Emable WAKILONGO Carries(Hand Off) TOUCHDOWN, clock 06:52 6 yds	PAT Kick by Jackson COURVILLE GOOD.	10 / 66	0 - 7
CEN 2 07:24	Drake WELLS Carries(QB Keeper) TOUCHDOWN, clock 07:24 5 yds	PAT Kick by Jackson COURVILLE NO Good	11 / 77	0 - 13
CEN 2 04:07	Quinn Hart Passes to Unknown INTERCEPTED by Cameron GAY at the CEN 16 TOUCHDOWN, clock 04:07 84 yds	PAT Kick by Jackson COURVILLE GOOD.	0 / 0	0 - 20
CEN 2 00:54	Drake WELLS Passes to Sean COLE COMPLETE TOUCHDOWN, clock 00:54 21 yd	PAT Kick by Jackson COURVILLE GOOD.	7 / 48	0 - 27
DUCO 3 03:45	Carson Cox Carries(Hand Off) TOUCHDOWN, clock 03:45 1 yds	PAT Kick by Matthew Schramm GOOD.	4 / 56	7 - 27
DUCO 3 02:18	Quinn Hart Carries(QB Keeper) TOUCHDOWN, clock 02:18 16 yds	PAT Kick by Matthew Schramm GOOD.	2 / 36	14 - 27
CEN 4 11:50	Emable WAKILONGO Carries(Hand Off) TOUCHDOWN, clock 11:50 58 yds	PAT Kick by Jackson COURVILLE GOOD.	5 / 72	14 - 34
CEN 4 03:18	Emable WAKILONGO Carries(Hand Off) TOUCHDOWN, clock 03:18 30 yds	PAT Kick by Jackson COURVILLE GOOD.	2 / 33	14 - 41
CEN 4 01:33	Punt by Azariah Thompson from DUCO 2 for 40 yards returned by Nic BRUDER TOUCHDOWN, clock 01:33 42 yds	PAT Kick by Jackson COURVILLE GOOD.	0 / 0	14 - 48

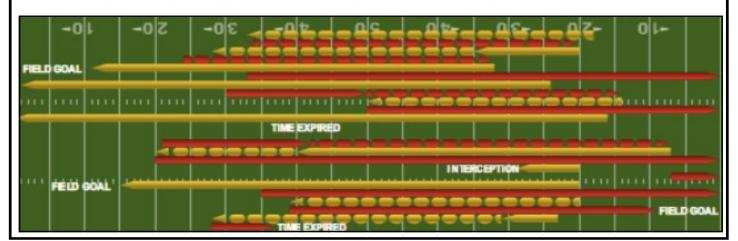
Time of Game: Kickoff: 07:00 PM End of Game: 09:35 PM Total Elapsed Time. 2:35





Dublin Coffman	First Ouarter	Second Quarter				Second Half	Final
Time of Possession	02:04	05:40	05:33	08:32	07:44	14:05	21:49
Third-Down Conversions	0-2	0-3	1-2	1-5	0-5	2-7	2-12
Average Field Position	20	40	42	16	36	26	30
Fourth-Down Conversions	0-0	0-0	0-0	0-1	0-0	0-1	0-1
Contomillo	First	Cocond	Third	Fourth	First	Cocond	Einal

Centervine	FIISt		Tilliu				rillai
	Quarter	Quarter	Quarter	Quarter	Half	Half	
Time of Possession	09:56	06:20	06:27	03:28	16:16	09:55	26:11
Third-Down Conversions	1-2	1-1	2-3	0-2	2-3	2-5	4-8
Average Field Position	39	32	33	Op 41	36	46	41
Fourth-Down Conversions	0-1	0-0	0-1	0-0	0-1	0-1	0-2



2021 Gahanna Lincoln Game

CEN vs GAH (FINAL) (09/03/21 at Gahanna Lincoln Stadium) Gahanna, OH

Januari,		
TEAM	CEN (VISITOR)	GAH (HOME)
Score	24	26
First Downs	14	16
Rushes / Yards (Net)	28 / 50	31 / 128
Passing Yards (Net)	216	212
Passes Att / Comp / Int	29/15/0	37/17/0
Total Offensive Plays / Yards	57 / 266	68 / 340
Fumble Returns / Yards	0/0	0/0
Punt Returns / Yards	3 / 57	6 / 93
Kickoff Returns / Yards	4 / 99	2 / 60
Interception Returns / Yards	0/0	0/0
Punts (Number/Average)	7 / 47.9	9 / 37.8
Fumbles / Lost	0/0	0/0
Penalties / Yards	8 / 67	11 / 121
Possession Time	23:38	24:22

Scoring Summary:	Ply	s Yd:	TOP	Score
2 09:15 CEN Chase Harrison Passes to Ryan Keifer COMPLETE TOUCHDOWN, clock 09:15 5 yds PAT Kick by Jackson Courville GOOD.	8	30	02:57	7 - 0
2 07:37 GAH Maxwell CUMMINGS Passes to Brendan RAYMOND COMPLETE TOUCHDOWN, clock 07:37 44 yds PAT Kick by Dallas GERHART GOOD.	4	80	01:38	7 - 7
2 01:00 CEN Chase Harrison Passes to Ryan Keifer COMPLETE TOUCHDOWN, clock 01:00 14 yds PAT Kick by Jackson Courville GOOD.	6	63	01:11	14 - 7
3 09:57 GAH Diore HUBBARD Carries(Hand Off) TOUCHDOWN, clock 09:57 2 yds PAT Kick by Dallas GERHART GOOD.	7	80	02:03	14 - 14
3 06:40 CEN Jackson Courville 37 yard Field Goal attempt GOOD, clock 06:24	8	47	03:17	17 - 14
4 05:55 GAH Maxwell CUMMINGS Passes to Jaylon WILLIAMS COMPLETE TOUCHDOWN, clock 05:55 5 yds PAT Kick by Dallas GERHART blocked by Matthew Graveline downed for 0 yards	7	57	03:37	17 - 20
4 04:51 CEN Chase Harrison Passes to Cameron Smith COMPLETE TOUCHDOWN, clock 04:51 33 yds PAT Kick by Jackson Courville GOOD.	3	73	01:04	24 - 20
4 00:00 GAH Maxwell CUMMINGS Carries(QB Keeper) TOUCHDOWN, clock 00:00 2 yds	15	80	01:49	24 - 26



Gahanna Lincoln 26 Centerville 24





CEN					IN	DIV	/IDU	AL LEADERS			G	AH		
Rushing		Att	Net	TD	Lg		Avg	Rushing		Att	Net	TD	Lg	Avg
Emable Wakilongo		18	48	0	8		2.7	Maxwell Cummings		14	58	1	40	4.1
Chase Harrison		8	9	0	5		1.1	Diore Hubbard		10	49	1	20	4.9
Gunnar Pool		1	4	0	4		4.0	Jaylon Williams		5	22	0	17	4.4
Max Doepker		1	-11	0	0	-1	1.0	Kane Baker		2	-1	0	5	-0.5
Passing	Att	Com	рІ	nt \	/ds	TD	Lg	Passing	Att	Co	mp Ir	nt Y	ds TI) Lg
Chase Harrison	29		5				33	Maxwell Cummings	34		17			2 44
								TEAM	3		0	0	0	0 0
Passing Receiving	,	1	lo	Yar	ds	TD	Lg	Passing Receiving		N	lo Y	ard	s TD	Lg
Cameron Smith			9		40	1		Kane Baker			5	6		
Ryan Keifer			3		38	2	19	Brendan Raymond			4	8:	3 1	44
Bryce Cowgill			1		22	0	22	Diore Hubbard			3	2	5 0	11
Matthew Graveline			1		12	0	12	Jaylon Williams			2	1.	2 1	. 7
Punting	No	Yard	s A	vg 1	ГВ	120	Lg	Punting No	Yaı	ds	Avg	ТВ	120	Lg
Cameron Smith	5	23	7 47	7.4	1	2	61	Dylan Scott 9	3	340	37.8	0	1	59
Punt Returns		No.)	ard	s	TD	Lg	Punt Returns		No.	Ya	rds	TD	Lç
Nic Bruder		3		5	7	0	24	Jalen Scott		6		93	0	37
Kick Returns		N	0	Yar	ds	TD	Lg	Kick Returns		N	Y	ards	s TD	Lg
Cameron Smith			3		71	0	37	Tristin Cook-Fisher			2	60	0	33
Matthew Graveline			1		28	0	28							
Tackles		UA A	Tot	al S	Sac	ks	TFL	Tackles	UA	A 1	otal	Sa	cks	TFI
Matthew Karpinsky	1	72	9	.0	C).5	0.5	Jaden Yates	4	4	8.0		0.0	0.0



GREATER WESTERN OKIO CONFERENCE















		CONFER	OVERALL						
TEAMS	W-L	PCT	PF	PA	W-L	PCT	PF	PA	STRE
Centerville	0 - 0	.000	0	0	2 - 0	1.000	57	20	W2
Fairmont	0 - 0	.000	0	0	2 - 0	1.000	69	21	W2
Northmont	0 - 0	.000	0	0	2 - 0	1.000	105	13	W2
Springboro	0 - 0	.000	0	0	2 - 0	1.000	48	40	W2
Springfield	0 - 0	.000	0	0	1 - 0	1.000	29	22	W1
Beavercreek	0 - 0	.000	0	0	1 - 1	.500	23	53	W1
Miamisburg	0 - 0	.000	0	0	1 - 1	.500	75	50	L1
Wayne	0 - 0	.000	0	0	1 - 1	.500	77	48	W1

Offensive Leaders	
PASSING YARDS	YDS
1 . Tyrell Lewis, Wayne	579
2 . Cahke' Cortner, Northmont	434
3 . Evan Ruzzo, Springboro	342
4 . Bryce Schondelmyer, Springfield	324
5 . Drake Wells, Centerville	283
Complete Leaders	
RUSHING YARDS	YDS
1 . Drew Baker, Fairmont	377
2 . Evan Ruzzo, Springboro	301
3 . Emable Wakilongo, Centerville	236
4 . Zachariah Williams, Wayne	201
5 . Isaiah Thompson, Wayne	148
Complete Leaders	
RECEIVING YARDS	YDS
1 . RJ Mukes III, Wayne	258
2 . DaJuan Lamb, Northmont	204
3 . Jackson McGohan, Miamisburg	181
4 . Teaunn Hunter, Wayne	145
5 . Anthony Brown, Springfield	134

Defensive Leaders	
TACKLES	TACK
1 . CJ Crawford, Beavercreek	29
2 . Connor Smith, Springboro	23
3 . <mark>Joseph Jean-Louis</mark> , Centerville	20
4 . Aidan Dyer, Miamisburg	18
4 . Baylor Stickel, Miamisburg	18
Complete Leaders	
SACKS	SACK
1 . Payton Lupton, Northmont	4
2 . Joseph Jean-Louis, Centerville	2
2 . Brian Jones Jr, Northmont	2
2 . Robert Owens Jr, Springfield	2
5 . Tyron Barnes, Springfield	1
Complete Leaders	
INTERCEPTIONS	INT
1 . Wyatt Standifer, Springboro	2
2 . Dorian Brew, Northmont	1
2 . Ross Coppock, Centerville	1
2 Cameron Gay, Centerville	1
2 . Mikko Delong, Wayne	1

Players of the Week- Dublin Coffman



Nic Bruder Special Teams



Bryce Cowgill Offensive Back



Cameron Gay Defensive Line



Darius Hoggard JV - Defense



Matt Karpinsky Defensive Back



Jackson Mires Offensive Line



Laird Schultz Scout - Offense



Avery Stahl Scout - Defense



Evan Thompson JV - Offense



Road to the Playoffs




TEAMS	Week 1	Week 2	Week 3	Week 4	Week 5	Week 6	Week 7	Week 8	Week 9	Week 10
Lakota East	Centerville	Lakota West	Princeton	@Middletown	@Hamilton	Mason	@Sycamore	Colerain	Oak Hills	@Fairfield
						C.	5			F
Dublin Coffman	0.0 St. John's Jesuit	0.0 @Centerville	@Canton McKinley	@ Dublin Jerome	Westerville Central	@Olentangy Liberty	Olentangy Orange	Hilliard Davdison	@ Upper Arlington	Hilliard Bradley
	68								93	INCS THE
Gahanna-Lincoln	Mason	Groveport Madison	@Centerville	@Reyoldsburg	Pickerington Central	@Westland	New Albany	@Westerville Central	Grove City	@Pickerington North
E	M.	65				3				
Miamisburg	@West Carrollton	Bellbrook	@Harrison	Centerville	@Wayne	Northmont	@Fairmont	Beavercreek	@Springfield	Springboro
									8H5	
Northmont	5.5 Butler	@Richmond	@ Hilliard Davidson	Fairmont	@Centerville	@Miamisburg	Wayne	@Springboro	@Beavercreek	Springfield
	£7									
Springboro	5.5 @Lebanon	6.0 @ Withrow	Elder	Beavercreek	@Fairmont	Centenville	@Springfield	Northmont	Wayne	@Miamisburg
		6.0	75				#15 A			
Beavercreek	6.5 @ Xenia	@Franklin	Ponitz Tech	@Springboro	Springfield	@Wayne	Centerville	@Miamisburg	Northmont	@Fairmont
		5.50	12							
Springfield	St. Ignatius	De Smet Jesuit	Trotwood Madison	Wayne	@Beavercreek	Fairmont	Springboro	@Centerville	Miamisburg	@Northmort
		60								
Fairmont	@Alter	@Trotwood	LaSalle	@Northmont	Springboro	@Springfield	Miamisburg	@Wayne	Centerville	Beavercreek
Wayne	5.0 @ Fairfield	5.5 Reynoldsburg	Pickerington Central	@Springfield	Miamisburg	Beavercreek	@Northmont	Fairmont	@Springboro	@Centerville
	E.									
	9.0	W.W.			Top 16 teams following	ng week 10 qualify for p	olayoffs			
Current Rank	Rated W-L		ing City		hool			Current Average	Level 1	Level 2
1 2	2-0 2-0	486 Dub 336 Cen	lin terville		iblin Jerome enterville			7.7500 7.1000	13.0 13.0	12.5 6.0
3	2-0	1142 Clay	ton	<u>No</u>	orthmont			6.3500	11.5	6.0
4 5	2-0 1-0	1480 Sprii	ware ngfield	<u>Sp</u>	elaware Hayes eringfield			6.1000 6.0000	11.0 6.0	6.0 0.0
6 7	2-0 1-1	807 Kette	ering ware	Ke	ettering Fairmont entangy Berlin			5.8000 3.9000	10.5 6.5	5.5 6.5
8	1-1	1202 Lew	is Center	Ole	entangy.			3.3500	5.5	6.0
9t 9t	1-1 1-1		ysville is Center		arysville entangy Orange			3.2500 3.2500	6.5 6.5	0.0
9t	1-1	1248 Perr	ysburg	<u>Pe</u>	rrysburg			3.2500	6.5	0.0
9t 13t	1-1 1-1	1638 Hub 474 Dub	er Heights		ayne ıblin Coffman			3.2500 3.0000	6.5 6.0	0.0
13t	1-1	1704 Tole	do	W	hitmer			3.0000	6.0	0.0
15t 15t	1-1 1-1		vercreek misburg		avercreek			2.7500 2.7500	5.5 5.5	0.0 0.0
17t	0-2	586 Find	lay		amisburg ndlay			0.0000	0.0	0.0
17t	0-2	1203 Pow			entangy Liberty			0.0000	0.0	0.0



Ohio Football Prep Polls Pasteur's

#	School	Ovr.	Rating ▼ Str.
1	St. Edward (Lakewood)	2-0	58.1 44.1
2	Springfield	1-0	48.0 35.3
3	Lakota West (West Chester)	2-0	47.4 23.3
4	Archbishop Moeller (Cincinnati)	2-0	46.8 31.9
5	St. Ignatius (Cleveland)	1-0	38.1 26.7
6	Princeton (Cincinnati)	2-0	38.1 14.8
7	New Albany	2-0	35.2 9.3
8	Upper Arlington (Columbus)	2-0	34.5 1.3
9	Elder (Cincinnati)	2-0	32.1 22.0
10	St. Xavier (Cincinnati)	0-2	31.2 50.1
11	Pickerington North (Pickerington)	2-0	30.1 11.7
12	Pickerington Central (Pickerington)	1-1	30.0 18.8
13	Mentor	1-1	26.7 24.7
14	Fairfield	2-0	26.7 9.9
15	Centerville	2-0	26.6 10.0
16	Milford	2-0	23.1 6.4
17	Lincoln (Gahanna)	2-0	22.3 3.7
18	Wayne (Huber Heights)	1-1	20.7 14.6
19	Medina	1-1	20.6 16.4
20	Dublin Jerome (Dublin)	2-0	20.1 13.6
21	Marysville	1-1	19.4 18.0
22	Wadsworth	2-0	17.5 3.0
23	Hilliard Bradley (Hilliard)	2-0	16.6 3.4
24	Fairmont (Kettering)	2-0	16.3 -4.0
25	Perrysburg	1-1	15.8 12.8

1. #1 Lakota West (2-0 D1 R4)
2. #2 St Xavier (0-2 D1 R4)
3. #3 St Edward (2-0 D1 R1)
4. #5 Archbishop Moeller (2-0 D1 R4)
5. #7 Princeton (2-0 D1 R4)
6. #8 Elder (2-0 D1 R4)
7. #9 Springfield (1-0 D1 R2)
8. #10 New Albany (2-0 D1 R3)
9. #12 <u>Upper Arlington (2-0 D1 R3)</u>
10. #13 Pickerington Central (1-1 D1 R3)
11. #14 St Ignatius (1-0 D1 R1)
12. #16 Medina (1-1 D1 R1)
13. #18 Fairfield (2-0 D1 R4)
14. #23 <u>Wayne (1-1 D1 R2)</u>
15. #24 Mentor (1-1 D1 R1)
16. #29 Centerville (2-0 D1 R2)
17. #34 Pickerington North (2-0 D1 R3)
18. #38 Cleveland Heights (2-0 D1 R1)
19. #40 Wadsworth (2-0 D1 R1)
20. #42 Kettering Fairmont (2-0 D1 R2)
21. #43 Perrysburg (1-1 D1 R2)
22. #46 <u>Dublin Jerome (2-0 D1 R2)</u>
23. #52 <u>Mason (1-1 D1 R4)</u>
24. #54 <u>Colerain (0-2 D1 R4)</u>
25. #63 <u>Lakota East (0-2 D1 R4)</u>
26. #64 <u>Marysville (1-1 D1 R2)</u>
27. #65 Olentangy Berlin (1-1 D1 R2)
28. #67 <u>Hilliard Bradley (2-0 D1 R3)</u>
29. #68 Whitmer (1-1 D1 R2)
30. #72 Milford (2-0 D1 R4)
31. #73 Gahanna Lincoln (2-0 D1 R3)
32. #79 Northmont (2-0 D1 R2)
33. #83 <u>Springboro</u> (2-0 D1 R4)
34. #88 Olentangy Liberty (0-2 D1 R2)
35. #90 Canton McKinley (0-2 D1 R1)
36. #91 Thomas Worthington (2-0 D1 R3)
37. #92 <u>Berea-Midpark (0-2 D1 R1</u>)
38. #96 <u>Hilliard Darby (0-2 D1 R3)</u>
39. #106 <u>Lebanon (0-2 D1 R4)</u>
40. #109 Olentangy (1-1 D1 R2)
41. #123 Oak Hills (2-0 D1 R4)
42. #124 <u>Dublin Coffman (1-1 D1 R2)</u>
43. #127 Brunswick (0-2 D1 R1)
44. #128 Strongsville (1-1 D1 R1)
45. #129 Olentangy Orange (1-1 D1 R2)
46. #130 Sycamore (0-2 D1 R4)
47. #131 Elyria (1-1 D1 R1)
48. #134 Hamilton (1-1 D1 R4)
49. #137 Hilliard Davidson (2-0 D1 R3)
50. #140 Miamisburg (1-1 D1 R2)



2022 OFFICERS

Brad Mason - President

Greg Kerr - Vice President/Membership

Kent Owsley - Treasurer

John Wheatley- Communications & Site

Bill Brinck - Booster Representative

Jeff Courville - Business Development

The Quarterback Club offers players, families, coaches and fans an opportunity to contribute to the success of the team with gifts, works, and spirited support for Centerville football. We are a service club dedicated to ELK PRIDE in our efforts to provide financial and volunteer support.

Quarterback Club membership primarily consists of the parents of past, present, and future Centerville High School football players. <u>However</u>, all community members and CHS football fans are welcome.

2022 Projects include:

\$2,000 Player Scholarship
Team clothing and equipment including additional
uniforms, team warm-ups, shirts, shoes, and player
of the week award jackets.

Food including team breakfasts for playoff games, post scrimmage meals, food (steaks) for the Senior Dinner and Tailgate food before all home games.



PHOTOGRAPHS PROVIDED BY:

Barry Burtenshaw

Burtenshaw.smugmug.com



CHS STATISTICS PROVIDED BY:

Mike Stoner

Scott Lieberman

QB Club Newsletter editor: Jim Ehrensberger jehrensberger@att.net

www.centervilleelksfootball.com